OPTIMAL COORDINATION OF OVERCURRENT RELAY BY PARTICLE SWARM OPTIMIZATION

Beni Ram¹, Tanuj Manglani²

¹P.G. Scholar, ²Professor, Deptt. of EE, YIT, Jaipur, India

Abstract- Power system protection is designed to continuously monitor the system to ensure maximum continuity of supply without damaging the system equipment's. Since developments in power system changes its structure, power system protection becomes vital. If any abnormality (fault) occurs in system, there must be such devices which can identify that fault in order to isolate the faulty section from remaining healthy section. This very much essential function is carried out by "Protective Relays". Relay coordination is to select the suitable relay settings such that their fundamental protective function is met under the requirements of sensitivity, selectivity, reliability and speed. The main objective of optimization of relay coordination in an extensively large power system network is to enhance the selectivity and at the same time reducing the fault clearing time to improve reliability of the system. The relays provided are set to function properly in normal as well as abnormal condition. In this work; the main focus is to find out optimal Time Dial Setting (TDS) for the relays connected in whatever configuration using artificial intelligence based algorithms. The innovative feature of this work is the application of nature inspired algorithms to one of the major problem of optimization in the field of power system protection.

Keywords: Relay Coordination, Linear Programming (LP), Particle Swarm Optimization (PSO).

I. INTRODUCTION

Representation of power system network including all three phases becomes too complicated therefore it is simpler to present the network as symbolic representation of each element of the network. This presentation is known as single line diagram of power system. Consider the single line diagram of power system. Power is generated in generating station then it stepped up by step up transformer (T1) at Transmission level to reduce line losses. This power is then transmitted by long transmission lines. The voltage is stepped down to a level with the help of step down transformer (T2).Due to faulty condition the current is diverted from its normal path. Because of the faulty conditions the fault impedance is low and fault current is relatively high. During the faulty conditions the power is diverted to fault during faults, power is diverted towards the fault .This faulty part must be isolated from remaining healthy system. In order to isolate the faulty section from the healthy part and to maintain continuity of supply, circuit breakers are employed in power system Modern power system consists of more generation, transformers and huge network. To protect the power system, the protective scheme must have a high degree of reliability. To protect the power system from hazards, due to fault currents and/or abnormal voltages produced by faults, there is need of reliable protective scheme arises. Short circuit is the most common abnormality against which protective scheme is required. There are other abnormal conditions like overloads, over-voltage, under- voltage, open-phase, power swings, under and over-frequency, instability etc. against which there must be suitable protective scheme.

The protection system in power system plays vital role in power system. Its main purpose is to detect and clear the faults in shortest time and isolate only the faulted part of the system. Due to the complicated structure topology of the modern interconnected power systems and the operation close to its limits, the setting and coordination of protective relays have become [1] very complex and tedious operation. For coordination of over current relay Trial And Error method is traditionally used, the trial and error approach was used to solve the relays coordination problem. But this method requires a large number of iterations in order to achieve the optimal relay setting and having slow rate of convergence Due to increase in complexity of the modern interconnected system, trial and error approach is time consuming and not optimal [2]. In paper [3], an algorithm for relay coordination is proposed. It uses the Simplex two- phase method, this algorithm consist of two phases. I check whether all the selected operating conditions between the primary and backup relays are valid, then Phase II gives the optimum relay settings. The operating conditions which are detected in Phase I to be "not valid are excluded at the beginning of the Phase II. The algorithm, based on a linear programming technique using the Simplex two-phase approach, which optimizes the operating time of the relays. The developed technique has the ability to identify the infeasible conditions and to isolate them. Optimal coordination of over-current relays is carried out by a method in which it remove requirement of include additional auxiliary variables and an objective function. It is a very simple technique and the number of iterations for the program to converge is comparatively low. It also considers both relays of the characteristics of which are linearly proportional to TDS (L.P) and nonlinearly proportional to TDS (N.L.P) [4].

Particle swarm optimization (PSO) algorithm is a method having ability to determine optimal current setting multiplier and time setting multiplier of Over current relay. Additionally this technique, the objective function is introduced. This technique is cable to solve the problems as discontinuous and continuous time setting and plug setting and also it can solve the problem of mis-coordination problem among the relays. This method improves coordination and the operational speed of relays. This technique Gives the absolute optimal point, which is not being trapped in a local optimal point, its ability to be applied on large network [5-6]. For Computation of minimum relay break point set (BPS) an Integer linear programming (ILP) method can be used. In this paper present an alternate maximum independent relay Break point set formulation to minimizing dependency within the Break point set. For optimal coordination of over current relay paper [7] presents new Hybrid method. This technique takes both time setting multiplier as continues parameter and pick up current setting as a discontinues parameter in optimization procedure. The new thing of this paper is that quantizing pick up current setting parameter is considered as a part of optimization producer in particle swarm optimization iterations. Then, calculate the optimum time multiplier setting with linear programming technique at the end of each iteration of Particle Swarm optimization algorithm. In order to increase the accuracy of particle swarm optimization algorithm, first of all particle positions of swarms are calculated with linear technique. In this technique far end faults and near end faults are both are consider in the constraints in optimal coordination of over current relay [8]. Particle swarm optimization algorithm which is in standard format is not able to deal the coordination of directional over current relay which is a constrained optimization problem. If this standard format of particle swarm optimization is modified, it can be used to deal with constrained optimization problem. In this literature two modifications are introduced. For searching an optimal setting of relays, another method for initializing Particle swarm optimization, rather than the random initialization is proposed [9].

With considering different network topologies for coordination of relay technique based on interval analysis for directional over current relay is present in this article. Formulation of relay coordination problem as a linear programming problem having large constraints and different inequality network configuration is considered. This paper present an algorithm, in which the set of inequality constraints related to each relay pair is converted to an interval constraint. By using this method, the coordination problem is formulated as an integer linear programming problem with interval inequality constraints. The obtained integer linear programming problem, having no equality constraints, is converted to a standard Linear programming [10].

II. PROBLEM FORMULATION

A. Problem objectives

In the protective system, to maintain reliability the accurate or suitable setting and coordination of protective relays require that the relays which is closes to the fault location must operate faster than the

remaining relays ,to remove only, the faulted portion of the power system. Every main relay has a backup relay operate after a certain time delay which is known as coordination time interval (CTI), for giving the time to the main relay to operate.

Objective function

In coordination problem of over current relays the objective is to determine the time setting multiplier (TSM) and plug setting multiplier(PSM) of each relay so that overall operating time of relays is minimized [23].

$$S = \min \sum_{i=1}^{n} t_i \tag{1}$$

Where,ti is the operating time of ith relay. The number of relay is n.The operating time of overcurrent relay is given by (IDMT relay)[24]

$$T = Ki^*TDS$$
(2)

Where,

$$K_{i} = 0.14$$
 (3)
(PSM)^{0.02}-1

B. System Constraints

In this paper following equality and inequality constraints are considered [25]:

$$t_{2,k}-t_{1,k} \ge MCT \tag{4}$$

 $t_{1,k,\min} \geq t_{1,k} \geq t_{1,k,\max}$ (5)

III. SWARM INTELLIGENCE BASED ALGORITHMS

A. Linear Programming Method

1) Overview

A mathematical technique to help for planning and make decisions relative to the trade-offs Necessary to allocation of resources will find the minimum or maximum value of the objective which guarantees the best or optimal solution to the model formulated. Linear programming is a very well-known and popular method used in mathematical modelling technique which can determine the optimum allocation of scarce resources among the competing demands. Resources typically include raw materials, manpower, machinery, time, money and space. As from its name implies, the linear programming technique uses linear objectives and linear constraints, which means that the variables in the problem have a proportionate or linear relationship.

2) Formulation of Linear Programming Problem

- 1) Define the objective function of a problem will be to maximize or to minimize some numerical value.
- 2) Define the variables in a linear program are a set of quantities that need to be determined in order to solve the problem known as decision variables.
- 3) Define Constraints the possible values that the variables of a linear programming problem may take, including the Non-negativity Constraints.

B. Particle Swarm Optimization

1) Overview

Particle Swarm Optimization (PSO) algorithm is an efficient evolutionary algorithm (EA) which is inspired by the social flocking behaviour of birds and the schooling behaviour of fish. All the particles in the PSO fly through problem space. Thus, working behaviour of swarm intelligent techniques is based on three important factors [26]:

1. Cohesion—Stick together.

2. Separation—doesn't come too close.

3. Alignment—Follow the general heading of the flock.

2) Initialization

As like other evolutionary algorithms, PSO is also initialized with some random solutions. In PSO, each individual "i", called particle, represents a solution to the optimization problem i.e. a vector of decision variables, X_i [27].

$$X_{i} = X_{i}^{\min} + rand() * (X_{i}^{\max} - X_{i}^{\min})$$
 (6)

Here, NP shows the number of particles,(i=1, 2....NP)

3) Update the solution vector

In PSO algorithm particles follow the fittest member of the swarm and move toward historically good areas of the provided space. Each particle tries to modify its position using. In order to modify the solutions vector, each individual is associated with some velocity, v. Starting from some random value, velocity is updated in each iteration by the following equation [28].

$$v_{ij}^{t+1} = wv_{ij}^{t} + c_1 R_1 (Pbest^{t} - X^{t}) + c_2 R_2 (Gbest^{t} - X^{t})$$
(7)

 $V^{t_{ij}}$ is velocity of jth member of ith particle at iteration number t which is bounded in its min-max limits [29]

$$v_i^{\min} \leq v_{ii} \leq v_i^{\max}$$

Here, Gbest is the global best position in the problem space. Pbest is the best known individual position of a particle. R_1 & R_2 are the random numbers generated between 0 and 1.

On the other hand, C_1 & C_2 can vary in range of 0-4 but these are adjusted such as sum of C_1 and C_2 should be 4. w is inertia-weight which is given as below [30].

$$w = w^{\max} - \frac{(w^{\max} - w^{\min})^* iteration}{\max iteration}$$
(8)

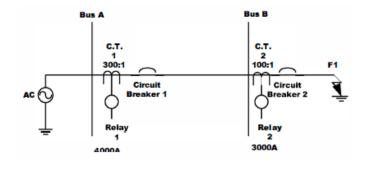
The position vector of swarms is updated by adding the velocity 'v' in the current solution vector as given below [31].

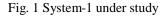
$$X^{t+1} = X^t + v^{t+1}$$
(9)

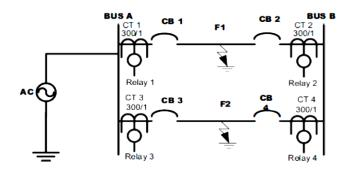
IV. SIMULATION STUDY & RESULTS

a) System under study

There are two systems under study, system-1 and system-2 as given below in fig.1 and fig.2. System data for both the systems is also given in Table I, II, III and IV as below.







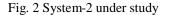


Table I

System 1 Data

	Bus A	Bus B
Maximum fault current	4000 A	3000A
CT ratio	300/1	100/1
Plug setting	100%	100%

Table II

Constraints for System -1

Minimum and maximum operating time	0.2 s and 1.2 s			
Minimum coordination time	0.25 sec			
TDS	0 to 1.1			

Table III

System-2 Data

	Bus-A	Bus-B
Maximum fault current	4000 A	4000A
	300/1	300/1
CT ratio	(for all relays)	(for all relays)
Plug setting	100%	100%
Primary and back-up relay	R3 and R2	R4 and R1

Table IV

Constraints for System -2

Minimum and maximum operating time	0.2 s and 1.2 s		
Minimum coordination time	0.5 sec		
TDS	1 to 1.1		

b) Optimal solution obtained

Comparative study for optimal coordination of over current relay in system-1 and system-2 is given in table V. Parameters setting obtained by PSO algorithm is compared with the solutions of linear programming.

Table V

Optimal Solution for System-1 and System-2

	Linear programming				PSO algorithm				
System-1	R1		R	R2		R1		R2	
Time dial setting	0.1539		0.	0.1		0.1515		0.1	
Total operating time(s)	0.6041			0.5985					
Number of decision variables	02			02					
Max. iterations	100			200					
System-2	R1	R2	R3	R4	R1	R2	R3	R4	
Time dial setting	0.125	0.125	0.035	0.035	0.122	0.122	0.035	0.035	
Total operating time(s)	0.14			0.12					
Number of decision variables	04			04					
Max. iteration	100			200					

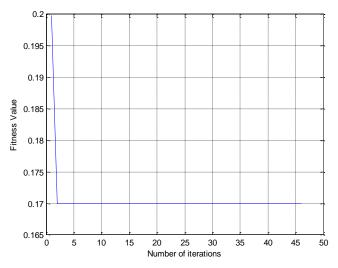


Fig.3 Fitness curve for relay coordination of system-1obtained by PSO technique

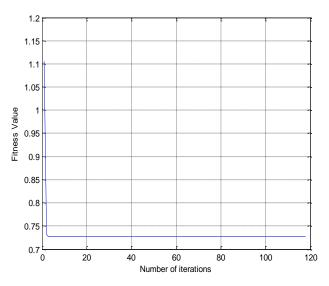


Fig.4Fitness curve for relay coordination of system-2 obtained by PSO technique

Fig. 3 shown above gives the fitness curve obtained for optimal coordination of system-1. Maximum number of iterations kept is 100 but the algorithm converged in only 42 iterations and minimized the operating time up to 0.17 sec. Fig. 4 shown above gives the fitness curve obtained for optimal coordination of system-2. Maximum number of iterations kept is 150 but the algorithm converged in only 118 iterations and minimized the operating time up to 0.726 sec.

V. CONCLUSION

The main objective of optimization of relay coordination in an extensively large power system network is to enhance the selectivity and at the same time reducing the fault clearing time to improve reliability of the system. The innovative feature of this work is the application of nature inspired algorithms to one of the major problem of optimization in the field of power system protection. The operating time of the relays for coordination is obtained for two systems using two techniques i.e. linear programming method and particle swarm optimization. System-1 and system-2 understudy carries two and four relays respectively. Parameters setting obtained by PSO algorithm for system-1 and system-2 minimized the operating time by 70% and 35% respectively, in comparison of results obtained by linear programming technique. Maximum number of iterations kept in PSO while study of system-1 is 100 but the algorithm converged in only 42 iterations on the other hand LPP taken 100 iterations. The comparative study of the results obtained using both the techniques for relay coordination shows that the particle swarm optimization performs better than linear programming technique in terms of minimized operating time as well as less time taken in convergence.

VI. REFERENCES

- Stanley H. Horowitz, Arun G. Phadke, Power System Relaying, 3rd Edison, John Wiley & Sons Ltd., Research Studies Press Limited 2008.
- [2] Mohamed M. Mansour, Said F. Mekhamer, and Nehad El- Kharbawe, "A Modified Particle Swarm Optimizer For the Coordination of Directional Overcurrent Relays" IEEE Transactions on Power Delivery, vol. 22, no. 3, July2007.
- [3] C. Castillo, A. Conade, "Coordination of Overcurrent Relays Using Genetic Algorithms and Unconventional Curves", IEEE Latin America Transactions, Vol. 12, No.8, December 2014.
- [4] Hossein Kazemi Karegar Khan "A New Optimal Approach for Coordination of Over current Relays in Interconnected Power Systems" IEEE Transactions on power delivery, Vol. 11, No. 1, January 1996.
- [5] M. R. Asadi, S. M. Kouhsari, "Optimal Over current Relays Coordination using Particle-Swarm-

Optimization Algorithm" IEEE Conference on Power System, 2009.

- [6] Prashant P. Bedekar, Sudhir R. Bhide, and Vijay S. Kale, "Optimum Time Coordination of Over current Relays using Two Phase Simplex Method". IEEE Transactions on power delivery, Vol. 1, No. 10, 1996.
- [7] Rajeev Kumar Gajbhiye, Anindya De, and S. A. Soma "Computation of Optimal Break Point Set of Relays—An Integer Linear Programming Approach" IEEE Transactions on power delivery, vol. 22, no. 4, October 2007.
- [8] M. Bashir, M.Taghizadeh, J. Sadeh and H. Rajabi Mashha di, "A NewHybrid Particle Swarm Optimization for Optimal Coordination of Over Current Relay" IEEE International Conference on Power System Technology, 2010
- [9] Mohamed M. Mansour, Said F. Mekhamer, and Nehad El-SherifEl-Kharbaw "A Modified Particle Swarm Optimizer for the Coordination of Directional Overcurrent Relays" IEEE Transactions on Power Delivery, vol. 22, no. 3, July 2007.
- [10] Abbas SaberiNoghabi, HabibRajabiMashhadi, and JavadSadeh "Optimal Coordination of Directional Overcurrent Relays Considering Different Network Topologies Using Interval Linear Programming "IEEE Trans. on Power Delivery, vol. 25, no. 3, 2010.
- [11] MazharEzzeddine, and Robert Kaczmare "Reduction of Effect of Coordination Constraints in the Linear Optimization of Operating Times of Overcurrent Relays" IEEE Conference, 2008.
- [12] Manohar Singh, B. K. Panigrahi, Senior Member, IEEE and A. R. Abhyankar, "Optimal Over current Relay Coordination in Distribution System" IEEE Conference, 2011.
- [13] Prabhakar Bedekar, Sudhir Ramkrishna, Prashant Bhide "Optimum Coordination of Directional Overcorrect Relays Using the GA-NLP Hybrid Approach" IEEE Transactions on Power Delivery, Vol. 26, no. 1, January 2011
- [14] Pradeep Chauhan, "Optimal Coordination of Over-Current Relays Using Differential Evolution," IEEE Conference, 2012
- [15] Indrajit N. Trivedi, Snehal V. Purani, Pradeep K. Jangir "Optimized Over Current Relay Coordination using Flower Pollination Algorithm "IEEE conference, 2015.
- [16] Reza Kheirollahi Farhad Namdari "Optimal Coordination of Over current Relays Based on Modified Bat Optimization Algorithm" International Electrical Engineering Journal (IEEJ) vol.5, 2014.

- [17] M. H. Hussain, S. R. A. Rahim, I. Musirin "Optimal Over current Relay Coordination: A Review " Malaysian Technical Universities Conference on Engineering & Technology 2012, MUCET 2012.
- [18] Vipul Rajput, Kartik Pandya, Kevin Joshi "A review on optimal over current relay coordination for protection systems," IEEE Conference, 2015
- [19] B.A.Oza, Bhaveshbhalja and P.H.Shah "Coordination of over current relays for cascaded parallel Feeder," IEEE Conference, 2010
- [20] Yamille del Valle, Ganesh Kumar, "Particle swarm optimization :Basic concept, Variants and application in power system" IEEE Transactions on Evolutionary Computation, Vol. 12, No. 2, April 2008
- [21] A. Conde, E.Vazquez "Application of a proposed over current relay in radial distribution networks" Journal of Electric Power System Research, 5(3),2010.
- [22] Fadhel A. Albasri, Member, Ali R. Alroomi, Member, and Jawad H. Talaq, "Optimal coordination of over current relay using biogeography based optimization algorithm" IEEE Conference, 2009
- [23] G U Darji, M.J. Patel, vipul Rajput, K.S.Pandya "A Tuned Cuckoo Searchalgorithm for optimal coordination of directional over current relay" IEEE conference 2015.
- [24] S. S. Gokhle, Dr. V. S. Kale, "Application of the Firefly Algorithm to Optimal Overcurrent Relay Coordination", IEEE Conference on Optimization of Electrical and Electronic equipment, Bran, 2014.
- [25] A. Turaj, "Coordination of Directional Overcurrent Relays Using Seeker Algorithm", IEEE Transactions on Power Delivery, vol. 5, no. 9, pp. 1415-1422, 2012.
- [26] Sen, Govind D., et al. "A Multi-objective PSO (MOPSO) algorithm for optimal active power dispatch with pollution control." *Mathematical Modelling of Engineering Problems* 4.3 (2017): 113-19.
- [27] Ansil Sharma, Govind Rai, Mohit Jain, Parmeshwar Kumawat. "Performance Study of Recent Swarm Optimization Techniques with Standard Test Functions" *Imperial Journal of Interdisciplinary Research* 3.4 (2017): 6.
- [28] Ansil Sharma, Govind Rai, "Optimal Setting of Parameters of Power System Controllers Using PSO Technique for Economic Load Dispatch", Imperial Journal of Interdisciplinary Research (IJIR), Published by Finlogy publications, Dubai, UAE, Vol-3, Issue-5, May-2017, ISSN: 2454-1362, Page 667-671
- [29] Goyal, Govind Rai, and H. D. Mehta. "Multi-objective optimal active power dispatch using swarm optimization techniques." 2015 5th Nirma University

International Conference on Engineering (NUiCONE). IEEE, 2015.

- [30] Goyal, G. R., and H. D. Mehta. "Optimal dispatch of active and reactive power using cuckoo search method." *IJIREEICE, DOI*10 (2015).
- [31] Singhal, Karishma, and Govind Rai Goyal. "Comparative study of power consumption minimization in analog electronic circuit using AI techniques" European Journal of Electrical Engineering-n 427 (2018): 438.